

20 May 2022 Daily Report on COVID-19

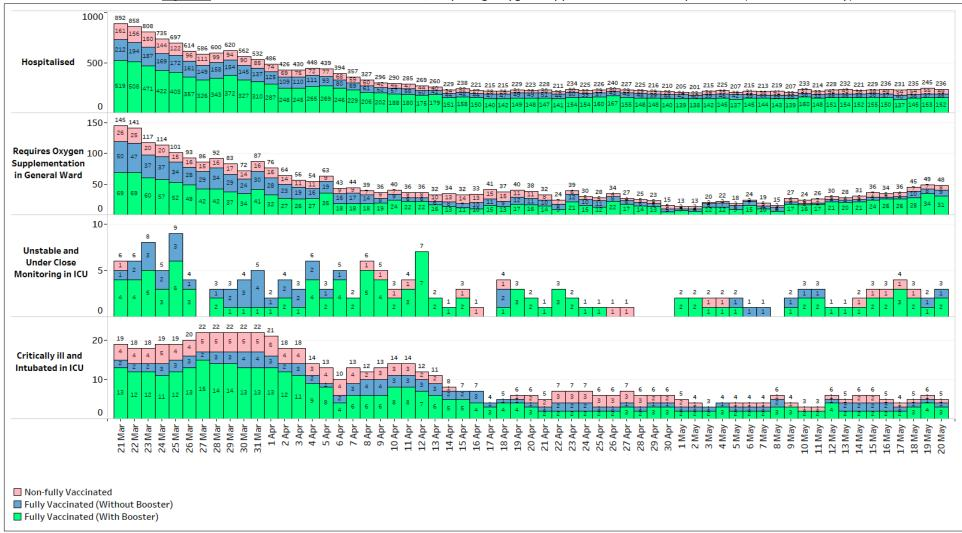


Figure 2: Active PCR+ and ART+ Cases in ICU, Requiring Oxygen Supplementation or Hospitalised¹ (21 Mar – 20 May)

¹ Non-fully vaccinated status includes persons who are partially vaccinated and completely unvaccinated.

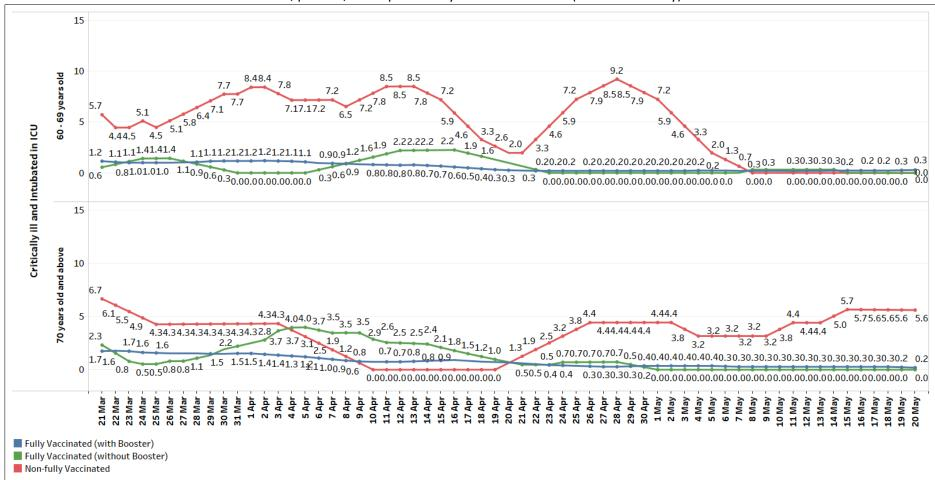


Figure 3: 7-Day Moving Average of Number of Active PCR+ and ART+ Cases between 60 – 69, and 70 years old and Above that are Critically ill and Intubated in ICU, per 100,000 Population by Vaccination Status (21 Mar – 20 May)

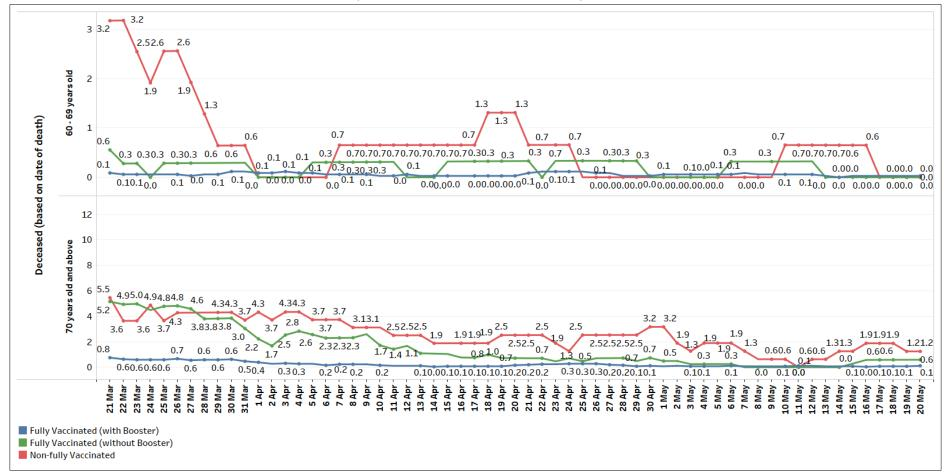


Figure 4: 7-Day Moving Average of Number of Deaths Among PCR+ and ART+ Cases between 60 – 69, and 70 years old and Above, per 100,000 Population by Vaccination Status (21 Mar – 20 May)

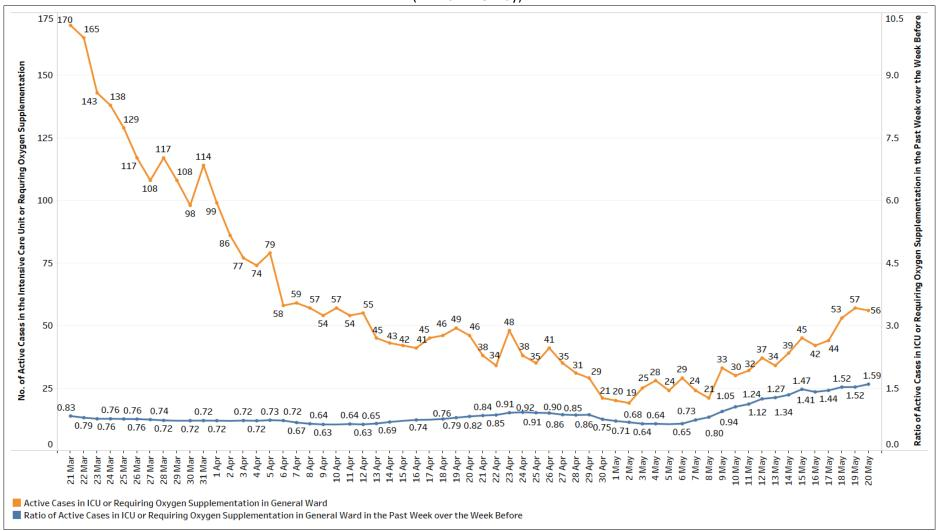


Figure 5: General Wards O2 + ICU (Intubated + Close Monitoring), Number of PCR+ and ART+ Cases and Week-on-Week Ratio of PCR+ and ART+ Cases (21 Mar – 20 May)

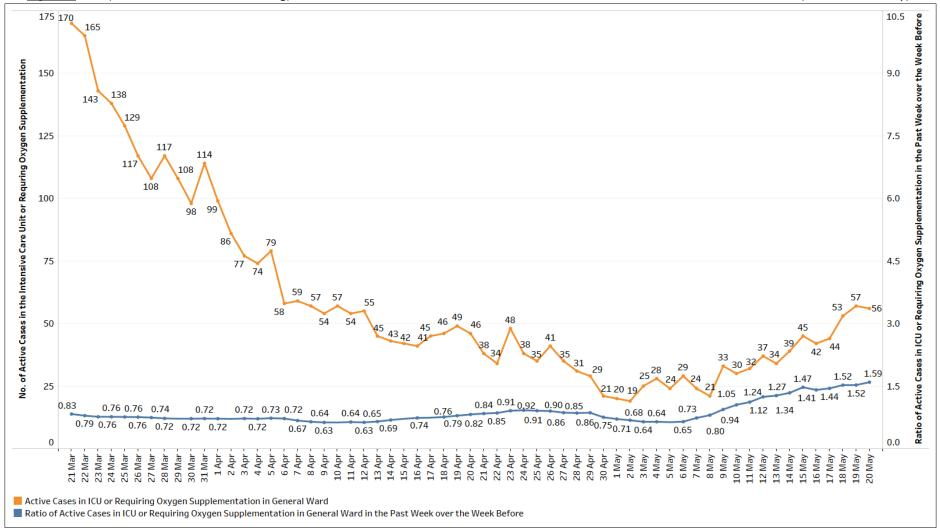


Figure 6: ICU (Intubated + Close Monitoring), Number of PCR+ and ART+ Cases and Week-on-Week Ratio of PCR+ and ART+ Cases (21 Mar – 20 May)

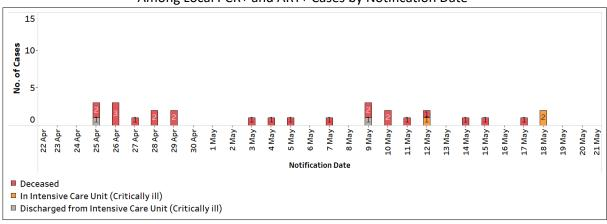


Figure 7: Deaths, Admissions into ICU and Discharges from ICU Among Local PCR+ and ART+ Cases by Notification Date