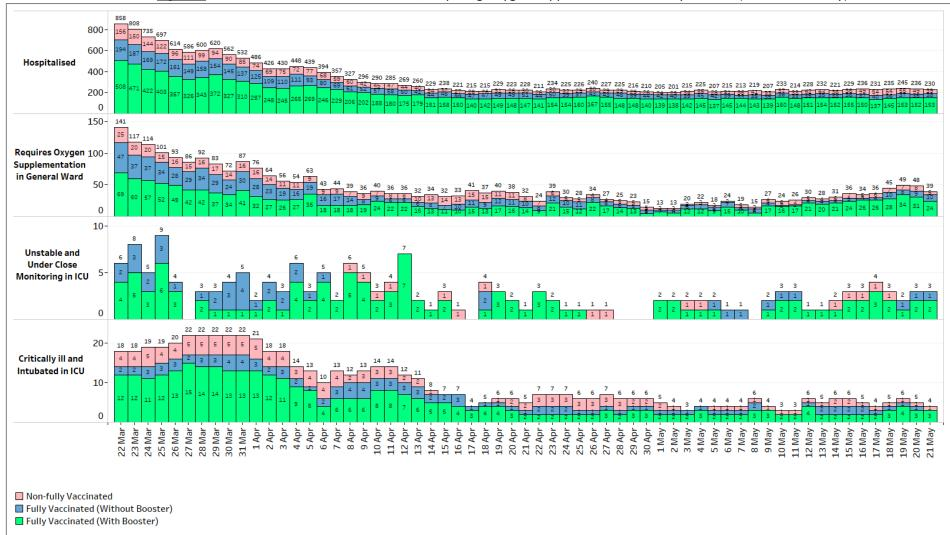
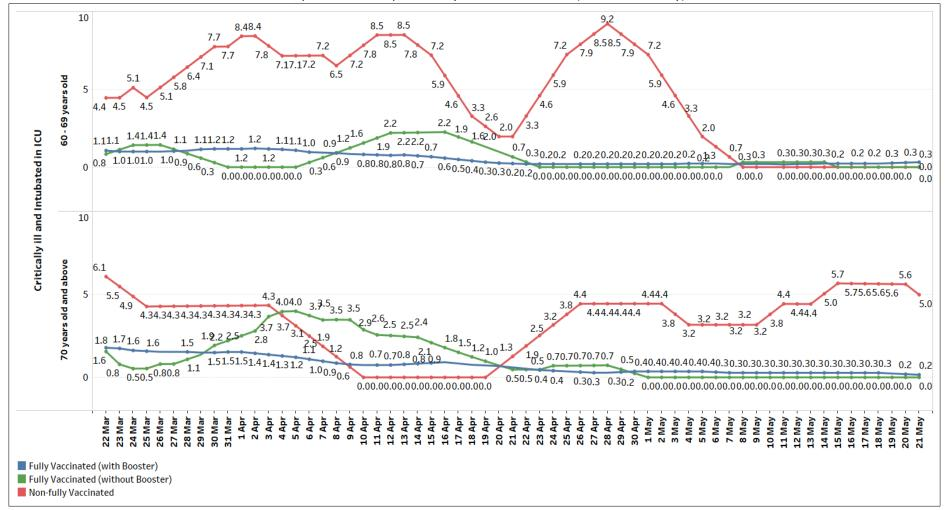


## 21 May 2022 Daily Report on COVID-19

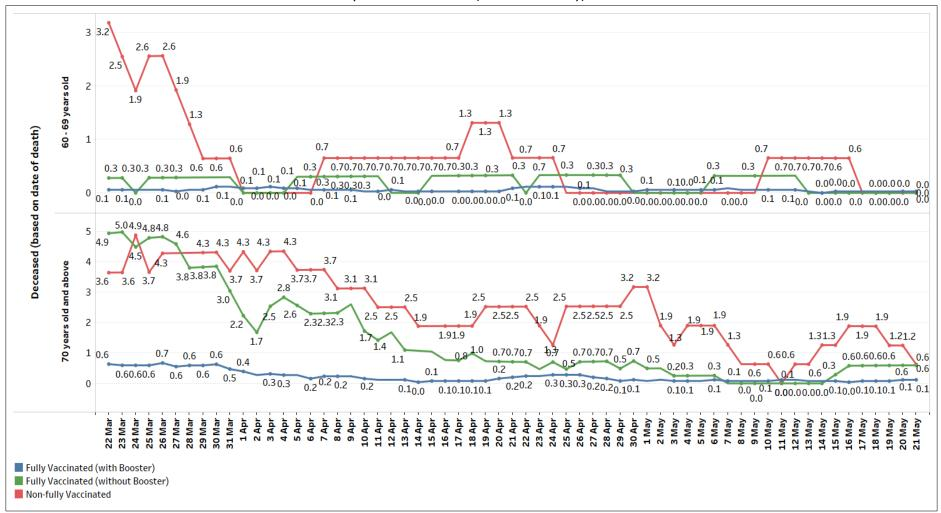


## **Figure 2**: Active PCR+ and ART+ Cases in ICU, Requiring Oxygen Supplementation or Hospitalised<sup>1</sup> (22 Mar – 21 May)

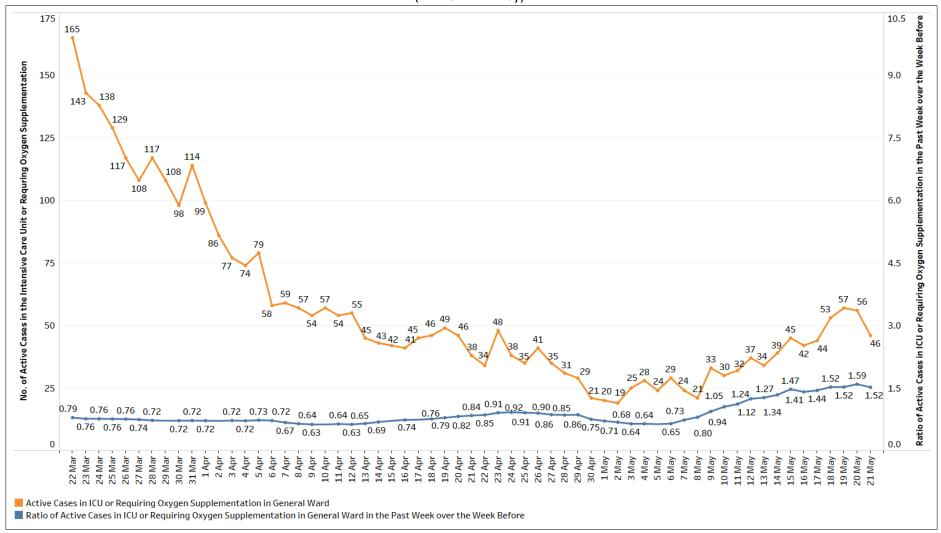
<sup>&</sup>lt;sup>1</sup> Non-fully vaccinated status includes persons who are partially vaccinated and completely unvaccinated.



**Figure 3**: 7-Day Moving Average of Number of Active PCR+ and ART+ Cases between 60 – 69, and 70 years old and Above that are Critically ill and Intubated in ICU, per 100,000 Population by Vaccination Status (22 Mar – 21 May)



**Figure 4**: 7-Day Moving Average of Number of Deaths Among PCR+ and ART+ Cases between 60 – 69, and 70 years old and Above, per 100,000 Population by Vaccination Status (22 Mar – 21 May)



## Figure 5: General Wards O2 + ICU (Intubated + Close Monitoring), Number of PCR+ and ART+ Cases and Week-on-Week Ratio of PCR+ and ART+ Cases (22 Mar – 21 May)

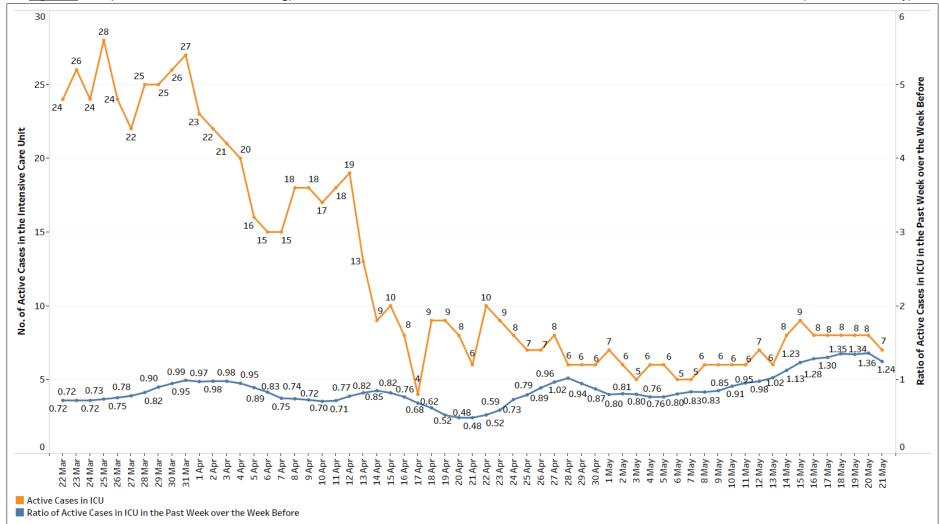
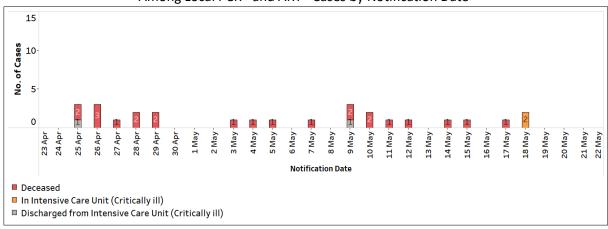


Figure 6: ICU (Intubated + Close Monitoring), Number of PCR+ and ART+ Cases and Week-on-Week Ratio of PCR+ and ART+ Cases (22 Mar – 21 May)



## **Figure 7**: Deaths, Admissions into ICU and Discharges from ICU Among Local PCR+ and ART+ Cases by Notification Date